# Louisiana Believes

#### LEAP 360: Digging Deeper in Mathematics (Grades 6-8) Summit 2017



## Today's Goals

#### At the end of this presentation, participants will understand:

- the Department's comprehensive assessment system and the role it plays in mathematics for districts, schools, and classrooms
- the critical components of the LEAP 360 assessments and their associated scoring, reporting, and guidance documents
- how LEAP 360 is designed to integrate into instruction instead of alongside it
- specific next steps for the implementation of LEAP 360

### Activity: Let's Talk Dates

You've been provided with Alligator Achievement Academy's school calendar for the upcoming 2017-2018 year.

- AAA is located in Bayou By You parish, a LEAP 360 school system.
- AAA is near some very large industries that support the local schools and is fortunate to be a "1:1" school system in grades 3-12.

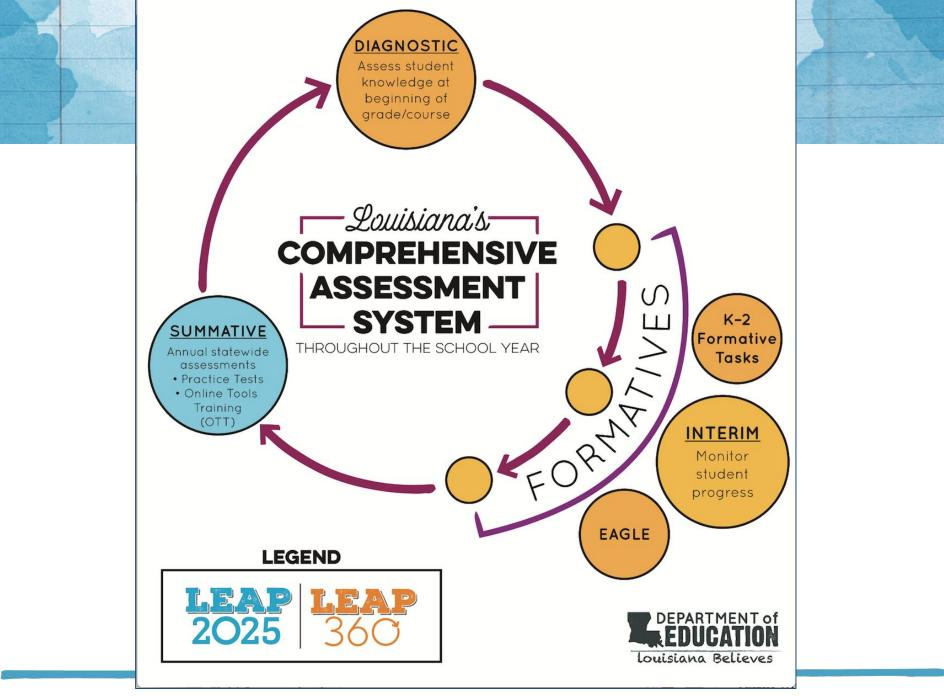
We will use this calendar to talk through the school year. To get started, let's put first things first:

- Place a STAR on the first day of school.
- Draw a "Smiley Face" on the last day of school.
- Strikethrough the school days that are vacation days or "No Student" days.

# LEAP 360 and Louisiana's Comprehensive Assessment System

### **LEAP 360**

- The goal of LEAP 360 is to deliver **streamlined**, **high-quality assessments** in a comprehensive system for classrooms, schools, and districts.
- What is the impact on teachers, principals, and districts?
  - **Teachers** will have a more complete picture of student performance.
  - Principals will identify throughout the system where additional support is needed to focus on the learning that matters most for students.
  - **Districts** will reduce overall local testing while helping to monitor progress toward district goals.



#### **LEAP 360**

- There are three main purposes for classroom assessment:
  - 1. Know where students are when they enter a classroom
  - 2. Track how students are learning content over the year
  - 3. Verify what students have learned
- Your task: For each purpose, determine how the various components of LEAP 360 can be woven into your classroom to streamline assessment and maximize instruction.

## LEAP 360: Know Where They Are

To set end-of-year goals, we've got to start with beginning-of-year questions:

- What are we starting with?
- What have students retained from the previous year?
- What learning was left *unfinished*?
- Who can be pushed or challenged further?
- What are meaningful learning goals?

#### In math, these answers come from a variety of places:

- LEAP 360 diagnostic assessments
- Data from previous year
- EAGLE test build for remedial standards found in <u>Math</u> <u>Remediation Guides</u>.

## LEAP 360: Track What They're Learning

To achieve end-of-year goals, we've got to ask throughout-the-year questions:

- What's "sticking" and what's not?
- What needs closer attention?
- How are we progressing toward goals?

#### These answers come from a variety of places:

- LEAP 360 interim assessments
- Tier 1 assessments
- Aligned classroom assessments

## LEAP 360: Verify What They Know

#### To verify end-of-year goals, we've got to ask end-of-year questions:

- What can I confirm about learning?
- What worked?
- What didn't?
- Did we reach our goals?

#### These answers can come from a few different places:

- LEAP 2025 summative assessments
- End-of-module tests built through EAGLE

# **Diagnostic Assessments**

# Diagnostics Summary (Grades 3-High School)

Assessment Tool	Includes	Recommended Window	Reporting
Math Diagnostic (Grades 3-HS)	1 form (3 sessions)	Beginning of year/course	Student, Groups, School, District, State

#### The diagnostic assessments are designed to:

- Identify the specific prerequisite skills individual students or groups of students need in order to be successful with grade level content
- Understand student performance on previous grade level content that is a precursor to major content in math
- Assist with meaningful, yet ambitious goal setting for student learning targets

# Math Diagnostic Design

#### **Grades 6-8 Diagnostic Assessments**

#### Grade 6

- 2 30-minute\* session with 12 Type I items and 1 Type II or Type III task
- 1 25-minute\* session with 16 Type I items

#### Grade 7

- 2 25-minute\* no calculator
   sessions with 16
   Type I items
- 1 40-minute\*
   calculator session with 10 Type I items, 1 Type II task, and 1 Type III task

#### Grade 8

- 1 25-minute\* no calculator session with 14 Type I items
- 2 35-minute\*
   calculator
   sessions, each
   with 15 Type I
   items and 1 Type
   II or Type III task.

\*All times are strictly recommendations and included for planning purposes. LEAP 360 assessments are *not timed*.

## Math Form Close Up

	Grade 6 Diagnostic Test Design							
Test Session	Type I Items (in points)	Type II Items (in points)	Type III Items (in points)	Assessed Prerequisite Math Standards for Major Work of Grade 5				
Session 1	12	0	3	5.OA.A.2, 5.OA.B.3; 5.NBT.A.2, 5.NBT.A.3;				
Session 2	16	0	0	5.NF.B.3, 5.NF.B.5, 5.NF.B.6,				
Session 3	12	4	0	5.NF.B.7; 5.G.A.1, 5.G.A.2				

- Combination of Type I, II, and III items
- All Type I items are multiple choice for ease of scoring and user accessibility.

## Math Form Close Up

Grade 7 Diagnostic Test Design								
Test Session	Type I Items (in points)	Type II Items (in points)	Type III Items (in points)	Assessed Prerequisite Math Standards for Major Work of Grade 7				
Session 1 (no calculator)	16	0	0	6.RP.A.2, 6.RP.A.3; 6.NS.A.1, 6.NS.B.3, 6.NS.C.5, 6.NS.C.6,				
Session 2 (no calculator)	16	0	0	6.NS.C.7; 6.EE.A.3, 6.EE.A.4,				
Session 3 (calculator)	10	4	3	6.EE.B.6, 6.EE.B.7, 6.EE.B.8, 6.EE.C.9				

- LEAP 360 test sessions are divided based on calculator usage.
- Type II and Type III items will be scored by teachers using the Educator Scoring. Rubrics and guidance will be provided.

## Math Form Close Up

Grade 8 Diagnostic Test Design								
Test Session	Type I Items (in points)	Type II Items (in points)	Type III Items (in points)	Assessed Prerequisite Math Standards for Major Work of Grade 8				
Session 1 (no calculator)	14	0	0	6.EE.A.1, 6.EE.B.5; 6.G.A.3; 7.RP.A.2, 7.RP.A.2b,				
Session 2 (calculator)	15	3	0	7.RP.A.2c; 7.EE.A.1, 7.EE.B.3; 7.NS.A.2a, 7.NS.A.2c,				
Session 3 (calculator)	15	0	3	7.NS.A.3; 7.G.A.2, 7.G.B.5, 7.G.B.6				

- Items chosen work together to determine readiness for Major Content of the new school year.
- Future diagnostic development to include Additional and Supporting Content prerequisites

## **Diagnostic Guidance**

LEAP 360 Diagnostic Assessment Guides will be released in June. It will include:

- specific information about test design, item types, and assessable content to assist with planning and scheduling
- rubric overview, links to scoring documents, sample student responses for teacher-scored, constructed response items in math

## **Diagnostic Scoring and Reporting**

The diagnostic assessments will be scored similarly to the practice tests:

- Paper-based diagnostics will be scored by teachers
- Computer-based diagnostics will be scored using a combination of automated and teacher scoring
- Answer keys and scoring guidance will be provided

#### The following diagnostic reports will be available:

- Student item response map
- Student group reports
- Reports for school, districts, and state results

\*In order to generate a report, paper-based test responses must be transferred to the online platform.

# LEAP 360 Diagnostic Reporting Grade 6

Student performance will be reported by domain, based on upon prerequisites for major content for the current grade.

Major Content Domains for Grade 6	Prerequisite Standards Assessed
Ratio and Proportional Relationships (Type I)	5.OA.B.3, 5.NF.B.3, 5.NF.B.5, 5.NF.B.7
The Number System (Type I)	5.NF.B.7, 5.G.A.1, 5.G.A.2
Expressions and Equations (Type I)	5.OA.A.2, 5.OA.B.3, 5.NBT.A.2
Reasoning (Type II)	5.NBT.A.3
Modeling (Type III)	5.NF.B.6, 5.NF.B.7

# LEAP 360 Diagnostic Reporting Grade 7

Student performance will be reported by domain, based on upon prerequisites for major content for the current grade.

Major Content Domains for	Prerequisite Standards	
Grade 7	Assessed	
Ratio and Proportional Relationships		
(Туре I)	6.RP.A.2, 6.RP.A.3	
The Number System	6.NS.A.1, 6.NS.B.3, 6.NS.C.5, 6.NS.C.6	
(Туре I)	0.113.7.1, 0.113.0.3, 0.113.0.3, 0.113.0.0	
Expressions and Equations	6.EE.A.3, 6.EE.A.4, 6.EE.B.6,	
(Туре I)	6.EE.B.7, 6.EE.B.8	
Reasoning (Type II)	6.NS.C.7	
Modeling (Type III)	6.EE.C.9, 6.RP.A.3b	

# LEAP 360 Diagnostic Reporting Grade 8

Student performance will be reported by domain, based on upon prerequisites for major content for the current grade.

Major Content Domains for	Prerequisite Standards
Grade 8	Assessed
Expressions and Equations	6.EE.A.1, 6.EE.B.5, 7.EE.A.1, 7.EE.B.3,
(Type I)	7.NS.A.3, 7.RP.A.2,
Functions	7.RP.A.2
(Туре I)	7.111.7.2
Geometry	6.G.A.3, 7.G.A.2, 7.G.B.5, 7.G.B.6
(Туре I)	0.0.7.0.7.0.7.0.0.0.0.0.0.0.0.0.0
Reasoning	7.NS.A.2a, 7.NS.A.2c
(Туре II)	,, , ,
Modeling (Type III)	7.RP.A.2b, 7.RP.A.2c, 7.NS.A.3

# Diagnostic Reporting: Individual Student



Louisiana Believes

Fall 2017 Diagnostic Assessments Student Response Map Mathematics



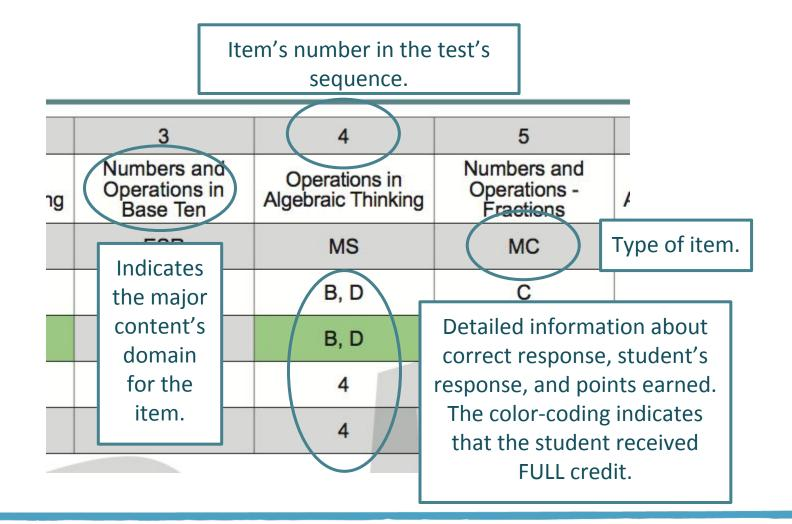
Name: JENNA JACOBSON LASID: 0123456789 Grade: 4 School: 110 Clarence Elementary School District: 005 Perry Panel Report Date: XX/XX/XXXX

#### Mathematics Student Response Map

Item #	1	2	3	4	5	6	7	8	9
Domain	Numbers and Operations in Base Ten	Operations in Algebraic Thinking	Numbers and Operations in Base Ten	Operations in Algebraic Thinking	Numbers and Operations - Fractions	Operations in Algebraic Thinking	Numbers and Operations in Base Ten	Operations in Algebraic Thinking	Numbers and Operations in Base Ten
Item Type	MS	MS	ESR	MS	MC	MC	ESR	SA	MC
Correct Response	A, C	A, B	A B, E	B, D	С	A	AC	Yes	D
Student Response	А, В	A, B	A C, D	B, D	С	A	A B	No	D
Total Points Possible	3	2	3	4	1	2	3	2	1
Total Points Earned	1	0	1	4	1	2	2	0	1
Item #	10	11	12	13	14	15	16	17	18
Domain	Numbers and Operations in Base Ten	Teacher-Scored Tasks	Numbers and Operations in Base Ten	Teacher-Scored Tasks	Numbers and Operations in Base Ten	Numbers and Operations in Base Ten	Numbers and Operations in Base Ten	Numbers and Operations - Fractions	Operations in Algebraic Thinkin
Item Type	MS	MC	ESR	MS	MS	MC	SA	MC	MC
Correct Response	A, D, E	D	AC	D, E	A, B	С	<30	D	A
Student Response	D, E, F	D	AC	D, E	А, В	С	<30	В	А
Total Points Possible	3	2	4	3	2	2	3	1	1
Total Points Earned	0	2	4	3	0	2	3	0	1
Item #	19	20	21	22	23	24	25	26	27
Domain	Numbers and Operations in Base Ten	Numbers and Operations - Fractions	Operations in Algebraic Thinking	Numbers and Operations - Fractions	Operations in Algebraic Thinking	Numbers and Operations - Fractions	Teacher-Scored Tasks	Operations in Algebraic Thinking	Teacher-Scored Tasks
Item Type	MS	MC	ESR	MS	MC	MC	SA	MS	MC
Correct Response	B, D	В	DE	A, E	С	A	Rhombus	A D, E	С
Student Response	B, D	В	DE	A, B	В	А	Parallelogram	A D, E	С
Total Points Possible	4	2	2	2	2	2	3	3	2
Total Points Earned	4	2	2	1	2	2	1	3	2

ITEM TYPE: ESR = Evidence Based Response TE = Technology Enhanced Item CR = Constructed Response SA = Short Answer MC = Multiple Choice MS = Multiple Select

# Diagnostic Reporting: Individual Student--Close Up



# Diagnostic Reporting: Test Session Report

Louisiana Believes

thematics Student Response Map

Test Session: MATH1

Mathematics

School: 110 Clarence Elementary School District: 005 Perry Parish

Report Date: XX/XX/XXXX

TTTTT INCOUL

### For each test session:

- List of students
- Type of question
- Subclaim
- Correct response
- Student response
- Color coding for visual pulse

							-		-		
		Item #	1	2	3	4	5	6	7	8	9
		Item Type	MS	MC	SA	MS	MC	MC	SA	MS	MC
		Domain	OAT	OAT	OAT	OAT	OAT	OAT	OAT	OAT	NOB
dent Name	LASID	Total Points Possible	3	1	5	3	2	2	2	3	2
dent First Name dent Last Name	0123456789	Student Response	A, C	С	C, D	A, B	В	D	E	B, C	В
dent First Name dent Last Name	0123456789	Student Response	А, В	В	C, E	A, C	В	D	в	B, D	В
dent First Name dent Last Name	0123456789	Student Response	A, B	В	C, D	А, В	В	D	A	B, D	В
dent First Name dent Last Name	0123456789	Student Response	A, C	В	C, D	A, B	С	С	E	A, D	С
dent First Name dent Last Name	0123456789	Student Response	A, E	в	C, E	А, В	в	D	E	A, B	в
dent First Name dent Last Name	0123456789	Student Response	A, B	В	C, D	A, B	A	A	в	B, D	A
dent First Name dent Last Name	0123456789	Student Response	A, B	В	C, D	А, В	В	D	A	A, B	В
dent First Name dent Last Name	0123456789	Student Response	А, В	В	C, D	A, C	В	D	E	A, B	В
dent First Name dent Last Name	0123456789	Student Response	А, В	В	B, D	A, B	В	D	E	B, D	В
dent First Name dent Last Name	0123456789	Student Response	A, B	A	C, D	A, E	В	D	E	B, D	В
dent First Name dent Last Name	0123456789	Student Response	А, В	В	C, D	A, B	В	D	E	B, D	В
dent First Name dent Last Name	0123456789	Student Response	A, C	В	C, D	A, B	С	С	E	A, D	С
dent First Name dent Last Name	0123456789	Student Response	A, E	В	C, E	A, B	В	D	E	A, B	В
dent First Name Ident Last Name	0123456789	Student Response	A, B	В	C, D	A, B	A	A	В	B, D	A
udent First Name udent Last Name	0123456789	Student Response	A, C	В	C, D	A, B	с	с	E	A, D	С

## Activity: Let's Talk Dates

Let's pause for a minute and think again about Alligator Achievement Academy.

During a summer leadership team meeting, the principal asks you for guidance on when to give the LEAP 360 diagnostics:

- Mark a "D" on the school days during which you'd want to <u>administer, score, and analyze</u> LEAP 360 diagnostic assessments.
- Turn to your shoulder partner and discuss this question for three minutes: "If the first purpose of assessment is to help teachers know where students are when students enter a classroom, how does LEAP 360 accomplish this goal?"

### **Interim Assessments**

# LEAP 360 Interim Assessments (Grades 3-8)

Assessment Tool	Includes	Recommended Window	Reporting	
Math Interims	Form 1	December	Student,	
(Grades 3-8)	Form 2	March	Groups, School, District, State	

The interim assessments are designed to allow districts, schools, and teachers to:

- Use results to make smart instructional decisions to improve student learning
- Analyze student data to identify student-specific and classwide patterns in learning and misconceptions
- Adjust instruction and target support for students in need
- Gauge progress toward end-of-year goals

# Math Interim 1 Design Grade 6: Semester 1

Reco	Grade 6 Interim 1 Design Recommend Administration Window: Semester 1							
Test Session	# of Points by Task Type	# of Items by Task Type	Assessable Content*					
Session 1 (40 minutes) <i>No calculator</i>	Type I: 19 <b>Total: 19</b>	Type I: 17 <b>Total: 17</b>	6.RP.A.1, 6.RP.A.2, 6.RP.A.3, 6.NS.A.1,6.NS.B.2, 6.NS.B.3, 6.NS.B.4, 6.NS.C.5, 6.NS.C.6, 6.NS.C.7, 6.NS.C.8,					
Session 2 (35 minutes) <i>Calculator</i>	Type I: 5 Type II: 4 Type III: 3 <b>Total: 12</b>	Type I: 4 Type II: 1 Type III: 1 <b>Total: 6</b>	LEAP.II.6.2, LEAP.II.6.3, LEAP.II.6.4, LEAP.II.6.5, LEAP.II.6.8, LEAP.III.6.1, LEAP.III.6.3					

\*Assessable Content indicates content eligible for assessment. Not all assessable content will be assessed in the interim assessments.

# Math Interim 2 Design Grade 6: Quarter 3

Grade 6 Interim 2 Design Recommend Administration Window: Quarter 3								
Test Session	# of Points by Task Type	# of Items by Task Type	Assessable Content					
Session 1 (15 minutes) <i>No calculator</i>	Type I: 7 <b>Total: 7</b>	Type I: 7 <b>Total: 7</b>	6.EE.A.1, 6.EE.A.2, 6.EE.A.4, 6.EE.B.5,					
Session 2 (55 minutes) <i>Calculator</i>	Type I: 17 Type II: 3 Type III: 3 <b>Total: 23</b>	Type I: 14 Type II: 1 Type III: 1 <b>Total: 16</b>	6.EE.B.6, 6.EE.B.7 6.EE.B.8, 6.EE.C.9, 6.G.A.1, 6.G.A.2, 6.G.A.3, 6.G.A.4, LEAP.II.6.1, LEAP.II.6.6, LEAP.II.6.7, LEAP.II.6.8, LEAP.III.6.1					

# Math Interim 1 Design Grade 7: Semester 1

Grade 7 Interim 1 Design Recommend Administration Window: Semester 1			
Test Session	# of Points by Task Type	# of Items by Task Type	Assessable Content
Session 1 (40 minutes) <i>No calculator</i>	Type I: 19 <b>Total: 19</b>	Type I: 17 <b>Total: 17</b>	7.NS.A.1, 7.NS.A.2, 7.NS.A.3, 7.RP.A.1, 7.RP.A.2,LEAP.II.7.1, LEAP.II.7.2, LEAP.II.7.3, LEAP.II.7.4,
Session 2 (30 minutes) <i>Calculator</i>	Type I: 5 Type II: 3 Type III: 3 <b>Total: 11</b>	Type I: 4 Type II: 1 Type III: 1 <b>Total: 6</b>	LEAP.II.7.6, LEAP.II.7.7, LEAP.III.7.1, LEAP.III.7.3, LEAP.III.7.4

# Math Interim 2 Design Grade 7: Quarter 3

Grade 7 Interim 2 Design Recommend Administration Window: Quarter 3			
Test Session	# of Points by Task Type	# of Items by Task Type	Assessable Content
Session 1 (25 minutes) <i>No calculator</i>	Type I: 11 <b>Total: 11</b>	Type I: 10 <b>Total: 10</b>	7.EE.A.1, 7.EE.A.2, 7.EE.A.3, 7.EE.A.4,7.RP.A.1, 7.RP.A.2,7.RP.A.3,
Session 2 (50 minutes) <i>Calculator</i>	Type I: 12 Type II: 4 Type III: 3 <b>Total: 19</b>	Type I: 11 Type II: 1 Type III: 1 <b>Total: 13</b>	7.G.A.1, 7.G.B.4, 7.G.B.5, 7.G.B.6,LEAP.II.7.1, LEAP.II.7.4, LEAP.II.7.5, LEAP.III.7.1, LEAP.III.7.3, LEAP.III.7.4

# Math Interim 1 Design Grade 8: Semester 1

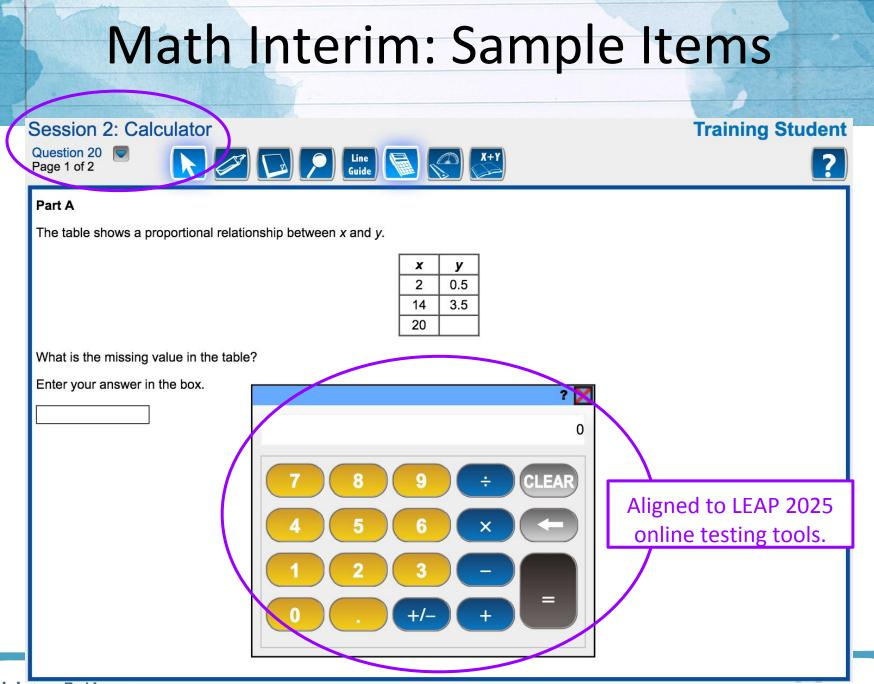
Grade 8 Interim 1 Design Recommend Administration Window: Semester 1			
Test Session	# of Points by Task Type	# of Items by Task Type	Assessable Content
Session 1 (45 minutes) <i>No calculator</i>	Type I: 21 <b>Total: 21</b>	Type I: 19 <b>Total: 19</b>	8.EE.A.1, 8.EE.A.3, 8.EE.A.4, 8.G.A.1, 8.G.A.2, 8.G.A.3, 8.G.A.4,
Session 2 (25 minutes) <i>Calculator</i>	Type I: 4 Type II: 3 Type III: 3 <b>Total: 10</b>	Type I: 2 Type II: 1 Type III: 1 <b>Total: 4</b>	8.G.B.7, LEAP.II.8.3, LEAP.II.8.5, LEAP.III.8.1, LEAP.III.8.3, LEAP.III.8.4

# Math Interim 2 Design Grade 8: Quarter 3

Grade 8 Interim 2 Design Recommend Administration Window: Quarter 3			
Test Session	# of Points by Task Type	# of Items by Task Type	Assessable Content
Session 1 (25 minutes) <i>No calculator</i>	Type I: 11 <b>Total: 11</b>	Type I: 10 <b>Total: 10</b>	8.EE.B.5, 8.EE.B.6, 8.EE.C.7, 8.EE.C.8,
Session 2 (45 minutes) <i>Calculator</i>	Type I: 13 Type II: 3 Type III: 3 <b>Total: 19</b>	Type I: 11 Type II: 1 Type III: 1 <b>Total: 13</b>	8.F.A.1, 8.F.A.2, 8.F.A.3, 8.G.B.7, 8.G.C.9, LEAP.II.8.1, LEAP.II.8.2, LEAP.II.8.3, LEAP.II.8.4, LEAP.II.8.5, LEAP.III.8.1, LEAP.III.8.3, LEAP.III.8.4

# Math Interim: Sample Items

The law still		Guide		
	of a rectangular garden is 24 feet and the			
	ratio is 2:1, because there are 2 feet of ler			
(b) The r	atio is 3:1, because there are 3 feet of ler	igth for every foot of width.		
C The r	atio is 12:1, because there are 12 feet of	width for every foot of length	1.	
(d) The r	atio is 24:1, because there are 24 feet of	length for every foot of width	ı.	
	Straightforword			
	Straightforward,			
	challenging			
	question stem			
	with distractors			
	that make			
	suggestions			
	about student			
	misconceptions.			



## Math Interim: Sample Items

#### Session 1

Question 7

Louisiana Believes



Which comparisons are true?

Select the three correct answers.

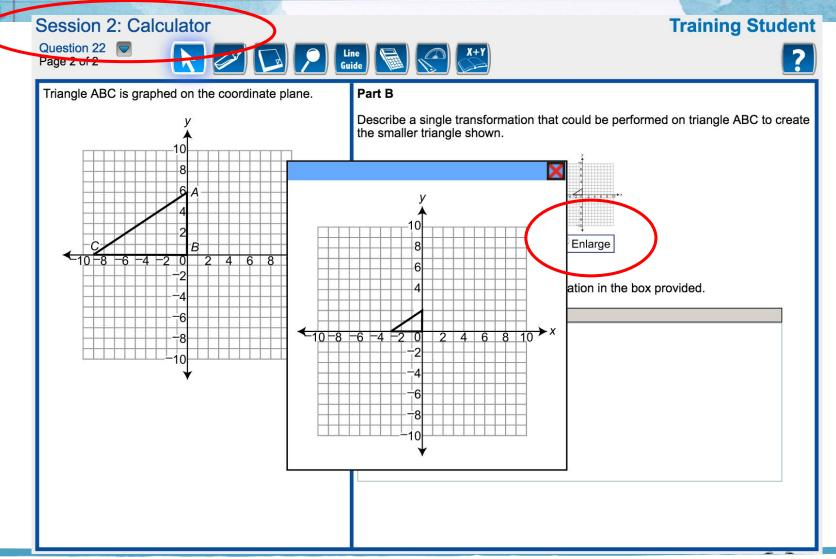
a 9,000 + 700 + 60 + 3 = nine thousand seven hundred sixty-three

- b one thousand five hundred sixty-two < 100,062
- C 8 hundreds + 2 tens + 6 ones > 800 + 20 + 6
- d 400 + 20 + 4 < 4 tens + 24 ones
- $\bigcirc$  6 hundreds + 3 ones = 603

Straightforward, challenging task that deeply assesses the standards to give more complete picture of student understanding..

**Training Student** 

### Math Interim: Sample Items



#### Louisiana Believes

## **Interim Scoring and Reporting**

# The interim assessments will be scored similarly to the practice tests:

- Paper-based interims will be scored by teachers
- Computer-based interims will be scored using a combination of automated- and teacher scoring
- Answer keys and scoring guidance will be provided

### The following interim reports will be available:

- Student item response map
- Student group reports
- School, District, State results report

### **Interim Reporting**

### LEAP 360 interim assessments will report out like the LEAP 2025 summative assessments.

Task Type	Description	Reporting Category	Mathematical Practice (MP)
Type I	Assess conceptual understanding, fluency, and application	Major Content: solve problems involving major content for Algebra I Additional & Supporting Content: solve problems involving additional and supporting content for Algebra I	Can involve any or all practices
Type II	Written arguments/ justifications, critique of reasoning, or precision in mathematical statements	<b>Expressing Mathematical Reasoning</b> : express mathematical reasoning by constructing mathematical arguments and critiques	Primarily MP.3 and MP.6, but may involve any of the other practices
Type III	Modeling/applicatio n in a real-world context or scenario	Modeling & Application: solve real-world problems engaging particularly in the modeling practice	Primarily MP.4, but may involve any of the other practices

Louisiana Believes

## Grade 6 Reporting

Reporting Category	Content Description	Assessable Content (Form 1: Semester 1)	Assessable Content (Form 2: Quarter 3)		
Major Content	These items measure the student's ability to solve problems involving the major content of the grade.	6.RP.A.1, 6.RP.A.2, 6.RP.A.3, 6.NS.A.1; 6.NS.C.5, 6.NS.C.6, 6.NS.C.7, 6.NS.C.8	6.EE.A.1, 6.EE.A.2, 6.EE.A.4 6.EE.B.5, 6.EE.B.6, 6.EE.B.7 6.EE.B.8, 6.EE.C.9		
Additional and Supporting Content	These items measure the student's ability to solve problems involving the additional and supporting content of the grade.	6.NS.B.2, 6.NS.B.3, 6.NS.B.4	6.G.A.1, 6.G.A.2, 6.G.A.3, 6.G.A.4		
Expression Mathematical Reasoning	These items measure the student's ability to express mathematical reasoning by constructing mathematical arguments and critiques.	LEAP.II.6.2, LEAP.II.6.3, LEAP.II.6.4, LEAP.II.6.5, LEAP.II.6.8	LEAP.II.6.1, LEAP.II.6.6, LEAP.II.6.7, LEAP.II.6.8		
Modeling and Application	These items measure the student's ability to solve real-world problems engaging particularly in the modeling practice.	LEAP.III.6.1, LEAP.III.6.3	LEAP.III.6.1		

### Grade 7 Reporting

Reporting Category	Content Description	Assessable Content (Form 1: Semester 1)	Assessable Content (Form 2: Quarter 3)		
Major Content	These items measure the student's ability to solve problems involving the major content of the grade.	7.NS.A.1, 7.NS.A.2, 7.NS.A.3, 7.RP.A.1, 7.RP.A.2	7.EE.A.1, 7.EE.A.2, 7.EE.A.3, 7.EE.A.4,7.RP.A.1, 7.RP.A.2,7.RP.A.3		
Additional and Supporting Content	These items measure the student's ability to solve problems involving the additional and supporting content of the grade.		7.G.A.1, 7.G.B.4, 7.G.B.5, 7.G.B.6		
Expression Mathematical Reasoning	These items measure the student's ability to express mathematical reasoning by constructing mathematical arguments and critiques.	LEAP.II.7.3, LEAP.II.7.4, LEAP.II.7.6, LEAP.II.7.7	LEAP.II.7.1, LEAP.II.7.4, LEAP.II.7.5		
Modeling and Application	These items measure the student's ability to solve real-world problems engaging particularly in the modeling practice.	LEAP.III.7.1, LEAP.III.7.3, LEAP.III.7.4	LEAP.III.7.1, LEAP.III.7.3, LEAP.III.7.4		

### Grade 8 Reporting

Reporting Category	<b>Content Description</b>	Assessable Content (Form 1: Semester 1)	Assessable Content (Form 2: Quarter 3)	
Major Content	These items measure the student's ability to solve problems involving the major content of the grade.	8.EE.A.1, 8.EE.A.3, 8.EE.A.4, 8.G.A.1, 8.G.A.2, 8.G.A.3, 8.G.A.4, 8.G.B.7	8.EE.B.5, 8.EE.B.6, 8.EE.C.7, 8.EE.C.8, 8.F.A.1, 8.F.A.2, 8.F.A.3, 8.G.B.7	
Additional and Supporting Content	These items measure the student's ability to solve problems involving the additional and supporting content of the grade.		8.G.C.9	
Expression Mathematical Reasoning	These items measure the student's ability to express mathematical reasoning by constructing mathematical arguments and critiques.	LEAP.II.8.3, LEAP.II.8.5	LEAP.II.8.1, LEAP.II.8.2, LEAP.II.8.3, LEAP.II.8.4, LEAP.II.8.5	
Modeling and Application	These items measure the student's ability to solve real-world problems engaging particularly in the modeling practice.	LEAP.III.8.1, LEAP.III.8.3, LEAP.III.8.4	LEAP.III.8.1, LEAP.III.8.3, LEAP.III.8.4	

#### Louisiana Believes

### **Interim Sample Report**

Student Summary Report:

- Quick view of student strengths and weaknesses to guide teachers where to go in the Student Response map (shown earlier)
- Gives summary of student performance and points earned

DEPARTMENT OF EDUCATION Louisiana Believes		Student S	erim Assessments Summary Report Shematics		Ä	Student Report
Student: Cynthia Smith LASID: 1234567890 Date of Birth: 01/01/2000		Grade: 10 School: Clarer District: Perry		Report Date: XX/XX/XXX # of Students: 67/137		
The Interim Assessments are add assessments also show relative s				ess on state sta	ndards. These	e
Percent of Points Earned	<u>.</u>					
Major Content						
Additional & Supporting Content						
Expressing Mathematical Reasoning						
Expressing Mathematical Reasoning Modeling & Application						1
		20%	40%	60%	80%	100%
		20%		60%		100%
Modeling & Application Mathematics	0% Total Points	Percent of		escription of Sub is.Et quo duntion nulles molorep ta	claim etUlpa nestibu	is, con
Modeling & Application Mathematics Mathematics Subclaims	0% Total Points Earned	Percent of Points Earned	De Latasimincti officae cu nonsed ut rae pratem	escription of Sub is.Et quo duntion nulles molorep ta repra perfero enc furit quatiis suntic fil am quia pa com rias simi, ommo	claim etUlpa nestibu quidu cipidunt unti ullor lebis et illabor ne pro quia nis em dolupta se bea coreris ac	is, con mos vel s pa volut quis
Modeling & Application Mathematics Mathematics Subclaims Major Content	0% Total Points Earned 4/5	Percent of Points Earned 80%	De Latasimincti officae cu nonsed ut rae pratem inctasit officiendam ha Lore dolor anihil molo estiorporrum volore el liqui deliquiandit lat ac simus qui ullaut volore	escription of Sub is. Et quo duntion nulles molorep ta repra perfero enc unit quatiis suntic il am quia pa con erias simi, ommo sti, ius adit quo d bo. Uciat etur, op ui aut delibus es	claim etUlpa nestibu quidu cipidunt unti ullor lebis et illabor ne pro quia nis em dolupta se bea coreris ac eri ra tata conseratuu pa nis etum, (	is, con mos vel s pa volut quis eris si r magnia

### **Interim Sample Reports**



Fall 2017 Interim Assessments Student Response Map Mathematics



Louisiana Believes

Grade: 7

Test Session: MATHEMATICS1

School: 110 Clarence High School District: 005 Perry Parish

Report Date: XX/XX/XXXX

#### Mathematics Student Response Map - Continued

		Item #	16	17	18	19	20	21	22	23	24	25	26	27
		Item Type	SA	TE	мс	MS	мс	ESR	MS	TE	MC	SA	TE	МС
		Subclaim	ASC	EMR	EMR	EMR	EMR	EMR	EMR	MA	MA	MA	MA	MA
Student Name	LASID	Total Points Possible	4	2	1	5	3	2	5	4	2	4	3	2
Student First Name Student Last Name	0123456789	Total Points Earned	4	2	0	5	1	2	2	4	1	2	3	2
Student First Name Student Last Name	0123456789	Total Points Earned	4	1	0	5	3	2	5	4	2	4	2	1
Student First Name Student Last Name	0123456789	Total Points Earned	4	2	1	2	3	2	5	4	2	4	3	2
Student First Name Student Last Name	0123456789	Total Points Earned	3	2	1	5	3	1	4	2	0	4	3	1
Student First Name Student Last Name	0123456789	Total Points Earned	4	1	0	5	2	2	3	4	1	2	3	1
Student First Name Student Last Name	0123456789	Total Points Earned	2	2	1	5	2	1	5	2	2	4	2	2
Student First Name Student Last Name	0123456789	Total Points Earned	4	2	1	4	3	2	4	4	2	4	3	2
Student First Name Student Last Name	0123456789	Total Points Earned	4	2	1	5	3	2	4	2	2	4	3	1
Student First Name Student Last Name	0123456789	Total Points Earned	4	1	0	4	3	2	5	1	2	3	2	2
Student First Name Student Last Name	0123456789	Total Points Earned	4	2	1	3	2	2	5	1	2	4	3	1
Student First Name Student Last Name	0123456789	Total Points Earned	4	2	1	4	3	2	5	4	2	4	3	2
Student First Name Student Last Name	0123456789	Total Points Earned	2	2	1	5	2	1	5	2	2	4	2	2
Student First Name Student Last Name	0123456789	Total Points Earned	4	2	1	5	2	0	5	2	2	1	2	2
Student First Name Student Last Name	0123456789	Total Points Earned	2	2	1	5	1	2	5	1	2	3	2	2
Student First Name Student Last Name	0123456789	Total Points Earned	4	2	1	5	2	1	5	1	2	4	3	2

Louisiana

SUBCLAIM:

MC = Major Content ASC = Additional & Supporting Content EMR = Expressing Mathematical Reasoning Select

MA = Modeling & Application

### **Interim Bigger Picture Reports**

- Interim assessment information about class, school, district and state performance will be available, too.
- These reports can assist with collaboration amongst within schools and school systems.



Grade: 10 School: Clarence High School District: Perry Parish Fall 2017 Interim Assessments School Summary Report Mathematics School Report

Report Date: XX/XX/XXXX # of Students: 6/150

The Interim Assessments are administered two times per year to check your progress on state standards. These assessments also show relative strengths and weakness in academic content.

Average Percent of Points Earned: School, District, and State

Mathematics Subclaim	Group	0%	20%	40%	60%	80%	100%
	School						
Major Content	District						
	State	¢.					
	School						
Additional & Supporting Content	District						
	State	1					
	School						
Expressing Mathematical Reasoning	District						
	State						
	School					T	
Modeling & Application	District						
	State						

### Activity: Let's Talk Dates

Let's pause for a minute and think again about Alligator Achievement Academy.

During a summer leadership team meeting, the principal asks you for guidance on when to give the LEAP 360 interims:

- Mark an "I" on the school days during which you'd want to <u>administer, score, and analyze</u> LEAP 360 interim assessments.
- Turn to your shoulder partner and discuss this question for three minutes: "If the second purpose of assessment is to help teachers track what students are learning over the year, how does LEAP 360 accomplish this goal?"

## **Next Steps**

### Next Steps: LEAP 360 Summer Tour

- For those who can't attend the Louisiana Teacher Leader Summit (and even those that do), additional trainings for both teachers and educational leaders will be provided during the LEAP 360 Summer Tour.
- Sessions will be included for both district leaders (District Test Coordinators, Curriculum Specialists, etc.) and teachers (ELA and math, grades 3-HS).
- We will do both sessions *twice* at each location--participants can come to morning sessions OR afternoon sessions. (They will be duplicates.)

### Next Step: LEAP 360 Summer Tour

	Location	Date		
First Stop	Lafayette	July 26		
Second Stop	Jefferson	July 28		
Third Stop	Monroe Area	July 31		
Final Stop	Baton Rouge	Aug 1		

# **Closing Thoughts**

### Let's Talk About Dates

### Going back to Alligator Achievement Academy:

- Dates for the <u>LEAP 2025</u> summatives are <u>underlined</u>.
- What other "dates" need to considered?
  - Weekly assessments? Major assessments?
  - LEAP 2025 Practice tests in ELA, math, and social studies?
  - Exams? District benchmarks?
  - Field trips? Homecoming? Pep rallies?
- How many instructional days are *left*?

# All of these dates add up. If the principal of AAA came to you for help, what advice would give?

### **Closing Thoughts: Key Takeaways**

- LEAP 360 assessments are important tools in educators' toolboxes that serve a variety of purposes.
- The primary intention of LEAP 360 is to give educators access to rich, high-quality assessments that <u>streamline</u> assessment.
- Although participation in LEAP 360 guarantees districts access to the full suite of assessments, these should not be given in addition to other existing assessments; districts must choose what works best for their schools and students.
- Be sure to contact <u>assessment@la.gov</u> with any questions!