

for Literacy & Learning

www.mycll.org



Small Group Instruction: The How and Why

LDOE Virtual Webinar February 28th, 2023

The Center for Literacy & Learning

Our Vision

Everyone is empowered through literacy.

Our Mission

We advance learning and literacy through evidence-based practices in the classroom, home, and community.

Your Presenter






Jennifer Armond

Client Success Specialist













By the end of this session, participants will be able to:

- Understand what small group instructions means and how to apply it to their classrooms.
- Develop an understanding of using data to drive small group instruction in support of Tier 1 curriculum.
- Apply knowledge of the way students need support to read using small group instruction.

The Science of Reading is...

"...a vast, interdisciplinary body of scientifically-based research about reading and issues related to reading and writing.

This research has been conducted over the last five decades across the world, and it is derived from thousands of studies conducted in multiple languages. The science of reading has culminated in a preponderance of evidence to inform how proficient reading and writing develop; why some have difficulty; and how we can most effectively assess and teach and, therefore, improve student outcomes through prevention of and intervention for reading difficulties."

https://www.thereadingleague.org/what-is-the-science-of-reading/

The Science of Reading

The Science of Reading is NOT...

- An ideology or philosophy
- A fad, trend, new idea or pendulum swing
- A political agenda
- A one-size fits all approach
- A program of instruction
- A single specific component of instruction such as phonics

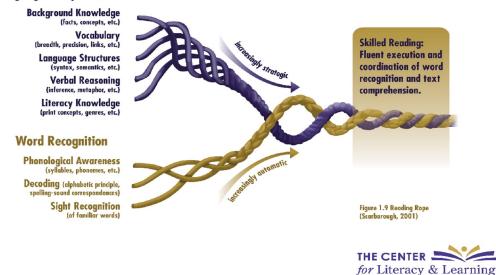


Image Source: ©Monkey Business - stock.adobe.com

Scarborough's Reading Rope

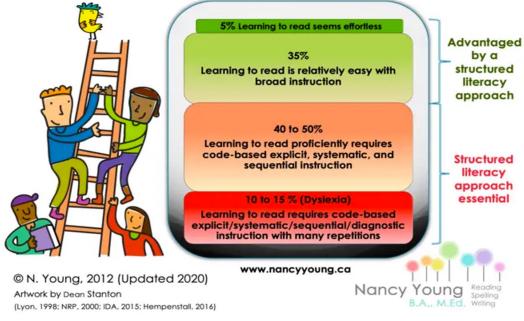
Scarborough's Reading Rope

Language Comprehension



The Ladder of Reading

The Ladder of Reading



What is Small Group Instruction?



Image Source: Houghton Mifflin Harcourt

Barbara Wasik defines small group instruction as, "any instruction where a teacher is working with 5 students are fewer. It usually follows whole-group instruction."

Why Small Group Instruction?

Research shows students are 66% more likely to participate in a small group setting, rather than whole group.



Image Source: https://encryptedtbn0.gstatic.com/images?q=tbn:ANd9GcTka_lcgvU1tW WUh-bKhg3xFa-1Zq3s4zhUr4OA-t5nH_1uAH9-&s

Benefits of Small Groups

- Clear misunderstandings
- Gather accurate data
- Improve the overall quality and accessibility of instruction
- Increases student participation
- Provide immediate feedback



Image Source: https://ebip.vkcsites.org/sg/

Strategy for Small Group Instruction

- 1. Teach your routine
- 2. Keep instruction short
- 3. Target a single skill
- 4. Collect data often
- 5. Evaluate and adapt



Image Source: Smekens Education

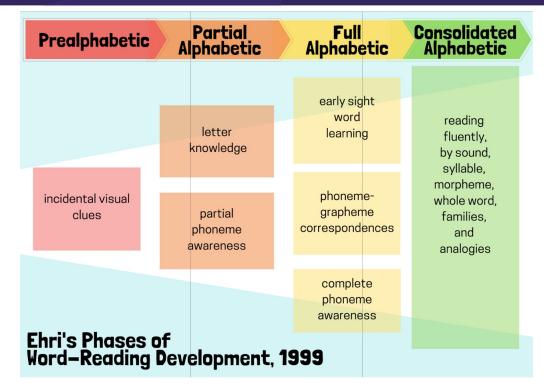
Teach the Routine:

- the time frame for instruction
- what you expect from the time
- the acceptable noise level
- how students can move about
- when it's acceptable to interrupt the small group
- how to interrupt the small group

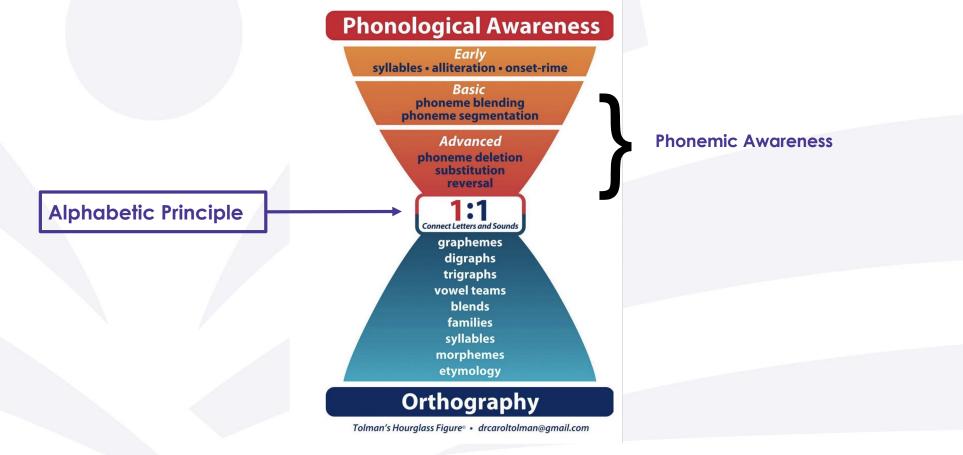
How to teach students to work independently?

- write out the goals on chart paper or under a document camera and keep them visible during the lesson
- show examples and nonexamples of end products if applicable
- give options/choice
- what to do next posted in room

Ehri's Phases







How do I group for Small Group Instruction?

TIER 1

 (NRP, 2000) Recommends providing differentiated reading instruction for ALL students based on assessments of their current reading levels.

TIER 2

• (NRP, 2000) Recommends student be placed into small homogenous groups ranging from three to four students using curricula that address the major components of reading instruction (comprehension, fluency, phonemic awareness, phonics, and vocabulary).



Image Source: https://encrypted-tbn0.gstatic.com/images?q=tbn:ANd9GcRgy1uyVwliwB0H6AwHXS_9nO02avnt-nASbUaDbE7E8DIZiBX&s

Small Group Instruction Planning Tool

Use a small group instruction planning tool to ensure you are grouping students according to their specific area of need

Keep in mind: If you place a student in a group for an instructional purpose, you must have a sound reason behind this action



Date(s) of lesson delivery	
Lesson title(s)	
Key standards addressed	
Essential skills needed for mastery of	
lesson objectives	

Observed/documented areas of struggle	Small group planning notes

© 2022 The Center for Literacy & Learning. All Rights Reserved

Small Group Planning Checklist

Use a checklist to determine if your classroom is ready and equipped to begin implementing flexible small group instruction

This checklist should establish:

- What your students need to effectively carry out established routines
- What student participation in literacy-rich small group activities should include
- What teachers should be doing to strategically group students

Small Group Planning Checklist

Use the following checklist to evaluate your current small group instructional practices. Check each box if the element is present in your classroom.

Establishing Procedures/Expectations

- □ Have small group procedures been introduced and reinforced?
- lacksquare Are procedures posted in the classroom and are they visible to all students?
- \Box Did the teacher assign a role to each group member?
- lacksquare Do students know the instructions and objectives for all activities they will be completing?
- Do students know what to do instead of requesting assistance from the teacher?
- Do students have access to a timer to assist them in seamlessly transitioning into the next activity?
- Do students know what to do if they finish early?
- Do students know the guidelines for using electronic devices during small group time?

Student Participation

- □ Are students participating in their groups?
- Are students completing phonemic awareness activities?
- Are students engaged in phonics activities?
- Are students working with vocabulary?
- Are students practicing their fluency and prosody?
- Are students engaged in reading comprehension activities?
- □ Are students reading and writing?
- $\hfill\square$ Are students working collaboratively with one another?

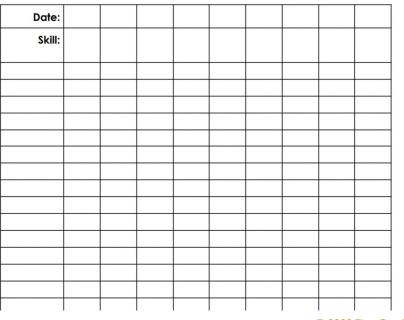
Data Collection/Analysis

- □ Am I using data to determine how I group students during small group instruction time?
- Am I documenting the progress of the students I am meeting with in small groups?
- lacksquare Am I assessing the progress of the students not working in the small group?

Progress Monitoring



Progress Monitoring Form



- Use student progress data from small group instruction to determine the next steps
- Teachers need to be able to determine whether or not students were able to fill the determined gap(s) within small group instruction time
- If progress was not made, the skill may have to be revisited the following day so these gaps do not continue to widen

Learning Stations and Independent Work

Students who are not involved in a small group with the teacher should be engaged in meaningful work related to literacy.

Variety of differentiated learning stations that are aligned to standards and objectives.

Examples of work students can do independently while their classmates are in small group:

- Writing workshops
- Book studies
- Skills practice
- Computer/iPad based learning activities
- Instructional games

All learning stations and independent work must align with current standards and objectives for that grade level to ensure that further learning gaps are not created.

Learning Stations and Independent Work

When planning for your learning stations and independent work, keep the Five (5) Components of Reading Instruction in mind!

Phonics Vocabulary Comprehension Fluency Phonemic Awareness

Text Reading During Small Group

<u>Schedule Option A</u> 5 minutes per day 25 minutes per week



Schedule Option B 15 minutes per day 75 minutes per week

900 minutes per year/ 15 hours per year

2,700 minutes per year/ 45 hours per year

Adapted and used with permission from Wiley Blevins Presentation at WSRA Milwaukee, WI, February 2020

What are the others doing?

- Writing- Write the room, sentence building, picture prompts, sequence writing
- **Reading** buddy reading, listening to audio, EPIC, decodables
- **Technology** APPS galore, SPIRE, LEXIA- Power Up

	7	7	
		-	
2	8		
3	9		
4	IO		
5			
6	12		
			گر م

Progress Monitoring

- Students who are not working directly with their teacher during small group instruction time should produce a product that shows if they are/are not showing progress
- This data should be collected and analyzed in order to determine future small group decisions



Image Source: NY Times

Procedures and Expectations

"

Small-group classroom instruction could lead to great learning success or...a total classroom disaster.

Luiza Mureseanu

Education Week

https://www.youtube.com/watc h?v=Kg38A1ggYiE&t=13s

Types of Assessments

Universal Screeners

"Temperature Check"

- Determine "health" of the student and level of risk
- Administered to all students (3x per year)
- Brief, reliable, valid
- Target norms/benchmarks for comparison
 50th percentile is the target for 'on grade level'
- Identify who needs further diagnostic assessment
- Examples:
 - Phoneme Segmentation Fluency
 - Nonsense Word Fluency
 - ORF




Image Source: Shutterstock

© 2022 The Center for Literacy & Learning. All Rights Reserved

Diagnostic Assessments

"Deep Dive"

- Identify specific skill gaps
- Assess mastery of specific skills
- Use data to plan targeted, prescriptive and systematic intervention instruction

PHONOLOGICAL AWARENESS SCREENING TEST (PAST) FORM A David a. Kilpatrick, pd. D. c 2003, 2010, 2019 Adapted from beview used a kicken (1999) a Reserve (1975)										
	Age									
eacher: D.O.B.: Evaluator: _										
STRUCTIONS: See Equipped for Reading Success Chapter 11: "Assessment of Phonological Awareness" for h	ow to administer the PAST.									
ESULTS: Correct Automatic Highest Correct Level:										
asic Syllable/12/12 (Levels not passed below the highest nset-Rime/10/10 sic Phoneme/10	correct level)									
dvanced Phoneme/20/20 Highest Automatic Level: est Total/52/52 (Non-automatic levelb below highest										
construction of the second secon	nd kete 2nd to adult									
I. SYLLABLE LEVELS					°	1	Puder			
sxic Syllable Levels (D. E2 - preschool to mid kinderparten; E3 - mid to late kinderparten) EVEL D Say bookcase. Now say bookcase but don't say book. EDBACK: It you say bookcase but don't say book you get case."	Correct Automatic		DIAGN	OSTIC				Fed Rinds	BEGINNIT	NG RECORDING FORM
1 (book)case (sun)set space(ship)	/3 A:/3	Complimentary	ECODING	SURV	EYS		- may - yes			
2 (sil)ver (mar)ket gen(tle)	/3 A:/3	Version	ECODING				M			
EVEL E Say umbrella. Now say umbrella but don't say um. EDBACK: "If you say umbrella without saving um. you get brella."		Form A		estre Decopies Su	005				844 844	1
2 (um)brella (fan)tastic (Oc)tober	/3 A:/3		Adva	W	ords and S	entences t	o Read		10.	Sec. Sec. S
3 (al)phabet (Sat)urday (tri)cycle	/3 A:/3 /12 A:/12	and an and a second state of the second state	Set	1					844 845 845	-
Basic Syllable Total:	/12 A:/12		we then 20 search mail ytain besic	see	one	they	you	are		201
II. ONSET-RIME LEVELS		And a state of the	ords accum	rag	lid	dot	hum	bet		- A.S. - H.A.
nset-Rime Levels (kindergarten to mid first grade)			kurveys incl pulckly pino wy ege-	rich	shop	tack	quit	moth		-
EVEL F Say feet. Now say feet but don't say ///. EDBACK: 'If you say feet without the If, you get <u>each</u> feet ead.'			The Diag's assessment midde of 6	dust	step	trip	pond	brag		the the
			and easy1 Not the survey been mas 1.	2 The cat hi	d in a bo	x.			20.5 5.0 5.0	<u>- 34 - 34</u>
			packet #	The fresh			-	s.		AL 24.
			to plan 4 3.	Six flat sh	ells were	in my b	ath.			44 92 44
			Sat		yud		keb		and the second for the	the little and
		_		shap	thid	zin chut	weck			0
			0	820	with from the start of a little	ALCO/ 1960. L.	ore license forms			

Progress Monitoring

"GPS System"

- Brief, valid, reliable
- Measures progress to goal
- Evaluates if the instructional plan or intervention working
- Assessment should closely match what is being taught in intervention
- Examples: Nonsense Word Fluency, ORF, MAZE



Assessing to Inform Instruction

Think about your current or past structures for collecting and analyzing student data.

Are you collecting and using data in a way that aligns to the intended use of the assessment? If not, what can be improved?

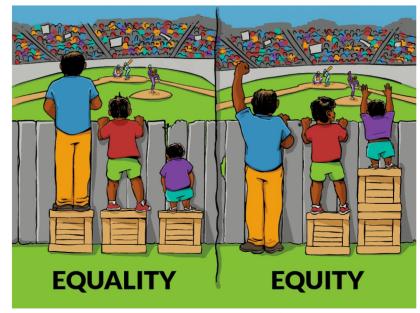


Image: Interaction Institute for Social Change | Artist: Angus Maguire

Literacy-Focused Small Group Instruction Scenarios

Scenario #1: Grades K-2



Students are not articulating a particular phoneme correctly and they are not ready to move on to the next day's lesson.

Scenario #2: Grades 1-2

Students are struggling to read grade-level texts with the correct rate, accuracy, and/or prosody.

Scenario #3: Grades 4-8



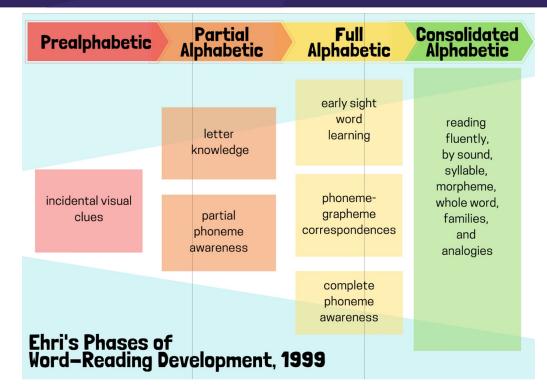
Students are struggling to integrate academic vocabulary and/or high-leverage vocabulary words into their written responses.

Scenario #4: Grades 4-8

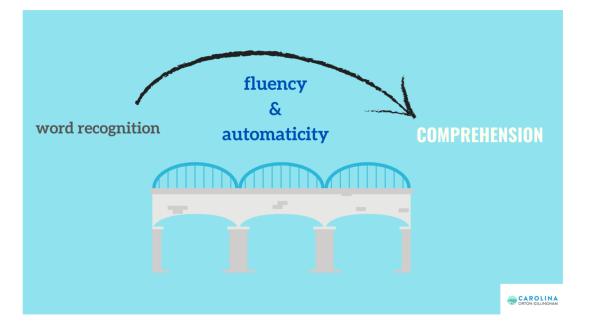
Students are struggling to read and comprehend a text that is essential in order to successfully complete future culminating assignments.

Small Group Teacher Table

How to Group for Small Group Instruction:



Fluency



"Fluency is defined as the ability to read with **speed**, **accuracy**, **and proper expression**." - Reading Rockets

- Accurate reader = 95%+
- ORF norms determine words correct per minute benchmark scores for 1st-8th grade
- Not just a 'race' expression and prosody matter!

Fluency

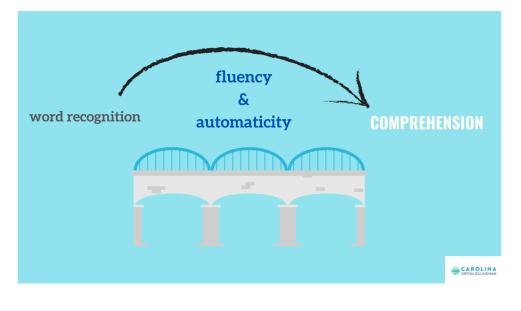


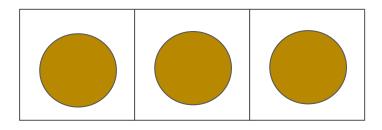
Image Source

Instructional Implications & Tips

- Daily fluency practice is essential (5-10 minutes total)
- Text should be at independent reading level: 90%-95% accuracy
- Use decodable fluency passages when learning a new sound-spelling pattern
- Incorporate student data tracking increases motivation
- Share data with families

Phoneme-Grapheme Mapping (sound-letter)

- 1. Say the word.
- 1. Segment word into phonemes.
- 1. Move a chip/cube/penny into box from left to right while saying each phoneme.



- 1. Write the grapheme(s)(letter) that represents each phoneme (sound).
- **1.** Read the whole word.

Discussion: How does this practice support students with developing orthographic mapping and sight word recognition?

Literacy Centers

What are the others doing?

- Writing- Write the room, sentence building, picture prompts, sequence writing
- **Reading** buddy reading, listening to audio, EPIC, decodables
- **Technology** APPS galore, SPIRE, LEXIA- Power Up

	7		
		-	
2	8		
3	9		
4	IO		
5	II		
6	12		
			گر م

Phonological and Phonemic Awareness

Phonological Awareness (big units)	Phonemic Awareness (individual phonemes)	
All sound based and oral, students can listen and respond. Some examples include:	Part of phonological awareness - being able to hear and manipulate individual phonemes. Some examples include:	
Syllables: /ta/ /ble/		
Alliteration: Sally sells seashells by the seashore.	Phoneme Blending: /c/ /a/ /t/ = /cat/	
Onset-Rime: /c/ /at/ or /ch/ /ase/	Phoneme Segmenting: /shack/ = /sh/ /a/ /ck/	
Deleting Syllables: /cupcake/ = /cup/ /cake/	Deleting Phonemes: /send/ = /s/ = /end/	
Substituting Onset: /lap/ = Replace /l/ with /c/ = /cap/	Substituting Medial Vowel: say /cat/, have student substitute /a/ for /o/ = student replies /cot/	
Counting the number of words in a sentence: The students ran to the slide. = student replies 6		

Phonics

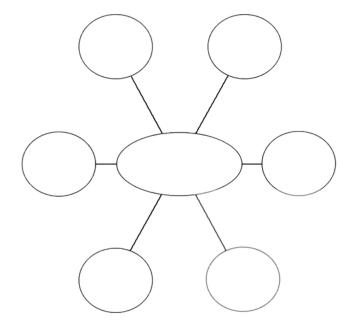
Matching phonemes (sounds) to graphemes (letters that represent a sound).

- Use your spelling/phonics pattern for the week
- Letter Tiles
- Word parts- create new words
- Blending focus
- Word Awareness

abcde fghijk Imno Pqrstu vwxyz

Vocabulary


- Build Background Knowledge video clips - create digital images
- Vocabulary Cards Graphic Organizers
- Talk with partner about the words
- Sorting words by category



Fluency/Comprehension

Decodables Decodables Decodables

> Repetition Repetition Repetition



A sample page from Red Ted from the InitiaLit readers series.

"Differentiation is simply a teacher attending to the learning needs of a particular student or small groups of students, rather than teaching a class as though all individuals in it were basically alike." Carol Ann Tomlinson

www.mycll.org

Let's Review

- Small group instruction, as any instruction where a teacher is working with 5 students, are fewer. It usually follows whole-group instruction.
- Assessments should DRIVE our groupings- Screen then Diagnose
- Ehri's Stages of Reading Development- Pre, Partial, Full, and Consolidated
- Repetition is KEY!
- Practice makes perfect!

References

Scarborough, H. S. (2001). Connecting early language and literacy to later reading (dis)abilities: Evidence, theory, and practice. In S. Neuman & D. Dickinson (Eds.), Handbook for research in early literacy, (pp. 97110). Guilford.

Beech, John. (2005). Ehri's model of phases of learning to read: A brief critique. Journal of Research in Reading. 28. 50 - 58. 10.1111/j.1467-9817.2005.00252.x.

Structured Literacy. (2022). Arizona Department of Education. Retrieved May 23, 2022 from https://www.azed.gov/scienceofreading/structured-literacy

The Reading League. (2022). Science of Reading: Defining Guide. https://www.thereadingleague.org/what-is-the-science-of-reading/

Typical vs. Structured Literacy. (2022). Breaking the Code: Phonics & Reading. Retrieved May 23, 2022 from https://www.breakingthecode.com/printables/

- Tolman, C. (n.d.). Introduction to the Tolman Hourglass Figure [video]. Youtube. https://www.youtube.com/watch?v=9uGm7r3JdyY
- 95% Group. (2017). 10 Success Factors for Literacy Intervention. Retrieved from https://www.95percentgroup.com/special-topics/10-success-factors-for-literacy-intervention

Gersten, R., Compton, D., Connor, C.M., Dimino, J., Santoro, L., Linan-Thompson, S., and Tilly, W.D. (2008). Assisting students struggling with reading: Response to Intervention

and multi-tier intervention for reading in the primary grades. A practice guide. (NCEE 2009-4045).



Everyone is empowered through literacy.

www.mycll.org