

Activity: Syllable Awareness

"Reading Rope" Strand:

Phonological Awareness

Rationale

Words are made up of individual parts called syllables. Each syllable contains a vowel speech sound and any consonant speech sounds following or preceding it. Students should be able to count, blend, segment, and manipulate the syllables in spoken words.

Materials:

- Activity 1: Word cards
- Activity 2: Elkonin boxes, manipulatives
- Activity 3: Dog and bones pictures
- Activity 4: None
- Activity 5: Picture cards

Description of Activities:

Activity 1

- Tell the students a word from the word cards (provided).
- Students repeat the word.
- Students count the number of syllables in the word.

Activity 2

- Tell the students a word.
- Students repeat the word.
- Students move manipulatives (connecting cubes, chips, shapes, etc) forward for every syllable they hear in the word (Elkonin boxes provided).

Activity 3

- Give each student a picture of the dog and the dog's bones (template provided).
- Students will feed the dog his bones based on the number of syllables in the word.

Activity 4

- Say the names of classroom objects using segmented syllables.
 - Teacher: "My mystery object is the _____." (Samples words provided.)
- Students blend the syllables to find the mystery object.

ta/ble	pen/cil	note/book	book/shelf	car/pet
mark/er	cray/on	com/pu/ter	print/er	e/ra/ser
sta/pler	win/dow	scis/sors	bind/er	puz/zle





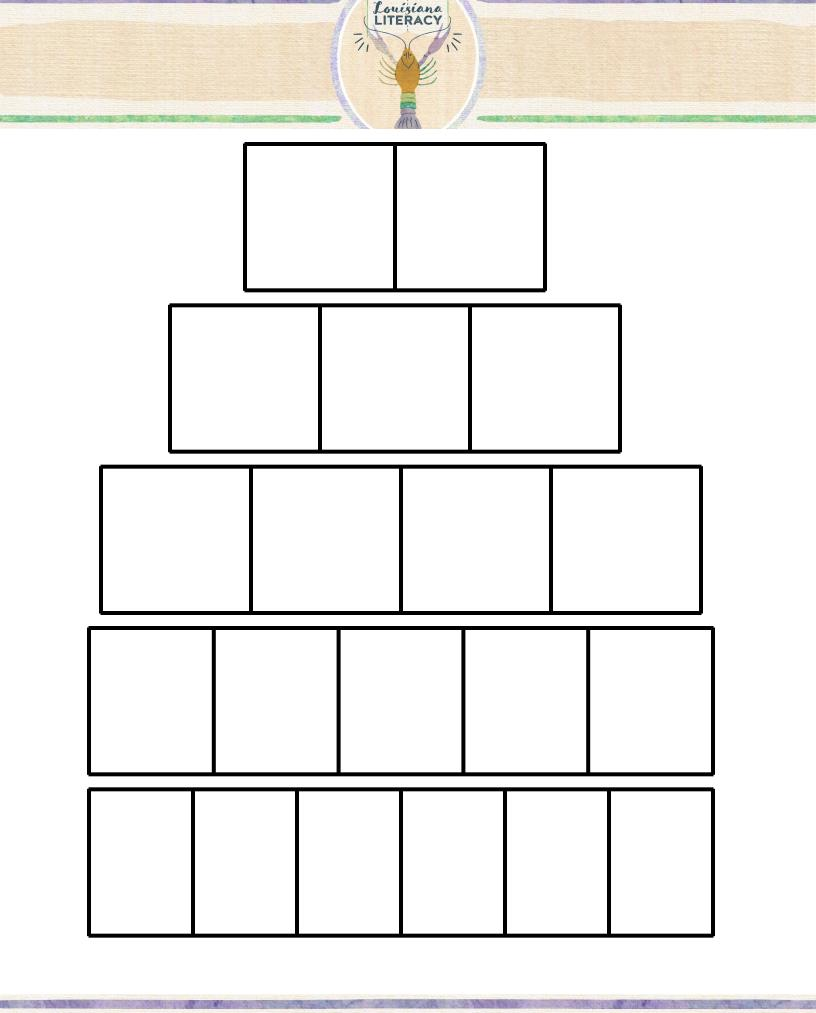
Description of Activities:

Building Compound Words


Activity 5


- Students show and say each compound word part separately (picture cards provided).
- Students slide the pictures together while blending the compound word parts together to make the compound word.











DEPARTMENT OF EDUCATION Louisiana Believes

